

PRODUCT CATALOG

TABLE OF CONTENTS

| Welcome |
|--|
| Quality Standard Features |
| Texture, Colors & Profiles |
| Club |
| Regent |
| Sedona |
| Oxford |
| Moderno |
| Base Standard Specification Guide |
| Grill Base Specification Guide |
| Wall Cabinet Specifications Guide 21-23 |
| Tall Cabinet Specification Guide 23 |
| Accessory Specifications Guide |
| Bar-Back Guide |
| Fusion Cabinet Combinations 29-32 |
| Information & General Care |
| Warranty & Claims |
| Customer Care |

SPECIAL NOTE: Throughout this brochure, the product names are intended to evoke the color and style of the material only and are not intended to indicate or describe the materials used in cabinetry manufacturing.

© 2023 Innovation Cabinetry LLC. All Rights Reserved. No image or information published in this publication may be reproduced, transmitted or copied (other than for the purposes of fair dealing, as defined in the Copyright Act 1968) without the express written permission of Innovation Cabinetry, LLC.



CABINETRY AT ITS BEST

We invite you to experience "cabinetry at its best," which means creating an all-around priceless business experience. We offer the perfect cabinet solution for a wide range of outdoor spaces. But we don't stop there. As a business partner, we strive to provide value, customer service, and efficient delivery to secure your decision to choose only Innovation Cabinetry for all your outdoor cabinetry needs.

OUR PROMISE





Ships in









Quality you can afford

Lifetime 7-10 days warrantv

Made in Tampa, FL

Price & performance in perfect balance



Endura has more than 2600+ items in the Collection. The possibility offered by Innovation Cabinetry's Endura Collection makes living outdoors a unique experience by providing versatility, style, and durability all in one collection. Outdoor living opens up a whole new business experience for you, and a whole new living experience for your customers.

INNOVATION CABINETRY

We are an American company headquartered in Tampa, Florida. We manufacture, source, and distribute high-quality cabinetry for designers, contractors, and builders. Our mission is to ensure our products are expertly crafted to last a lifetime.



STANDARD FEATURES

Precision routed door and drawer designs reflect today's most desirable looks in cabinetry.

Entire cabinet made of 0.75" all-weather high-density polyethylene (HDPE) for long-lasting beauty.

Matching interior and exterior finish for a flawless look.

Modern full-access box construction with full-depth adjustable shelving for an abundance of storage.



The maintenance-free, integrated poly-glide design allows for a smooth, easy glide-free drawer

OPTIONAL: Full extension, soft-close glides available.


304 stainless steel 6-way adjustable hinges feature a soft-close mechanism for a whisper-soft close every time.

Factory machined, optional decorative end panel eliminates the expense of an overlay panel.

Constructed with a patented hidden joinery system for a beautiful exterior finish with no visible fasteners or screws.

High performance, heavy-duty adjustable legs with optional





EDGE PROFILES

Endura door and drawer fronts come complete with complementing outside edge profiles. Each profile is carefully selected to harmonize with the door fronts creating a finished and sophisticated look.



Moderno





Regent

Sedona, Club, Oxford

GLIDE-STYLE

Endura cabinetry features two glide-style options, both ensure long lasting use and reliability.



SOFT-CLOSE SYSTEM

Stainless steel soft-close glides with full extension. Glides support up to 70lbs and have a two (2) year warranty. An additional charge applies



POLY-GLIDE SYSTEM

The integrated poly-glide design allows for smooth, easy drawer operation. This maintenance-free option comes with a lifetime warranty.

CLUB

- The Club profile is a perfect marriage of traditional and contemporary styling
- Fully constructed of 0.75" HDPE for long-lasting beauty
- Euro-style frameless cabinet for ample storage space
- Hidden joinery for a beautiful exterior finish with no visible fasteners
- Matching interior and exterior finish for a flawless look
- One-piece, full overlay door with precision horizontal grooves within a stylized flat border
- Door and drawer have a finished beveled outside edge for an elegant profile
- Soft-close door hinges feature a hydraulic mechanism to close in complete silence
- Optional decorative end and back panels match the door profile
- Offered in 10 solid matte and 3 wood grain finishes (page 6)







REGENT

- The Regent profile is a traditional style cabinet with plenty of classical charm

- Fully constructed of 0.75" HDPE for long-lasting beauty
 Euro-style frameless cabinet for ample storage space
 Hidden joinery for a beautiful exterior finish with no visible fasteners
- Matching interior and exterior finish for a flawless look
- One-piece, full overlay door with precision horizontal grooves within a stylized flat border
- Door and drawer have a finished ogee outside edge for an elegant profile
- Soft-close door hinges feature a hydraulic mechanism to close in complete silence
- Optional decorative end and back panels match the door profile
 Offered in 10 solid matte and 3 wood grain finishes (page 6)










SEDONA

- Sedona is a Shaker-style profile for a contemporary, minimalistic appearance
- Fully constructed of 0.75" HDPE for long-lasting beauty
- Euro-style frameless cabinet for ample storage space
- Hidden joinery for a beautiful exterior finish with no visible fasteners
- Matching interior and exterior finish for a flawless look
- One-piece, full overlay door with precision horizontal grooves within a stylized flat border
- Door and drawer have a finished beveled outside edge for an elegant profile
- Soft-close door hinges feature a hydraulic mechanism to close in complete silence
- Optional decorative end and back panels match the door profile
- Offered in 10 solid matte and 3 wood grain finishes (page 6)







OXFORD

- The Oxford profile resembles the popular V-grooved style for a farmhouse appearance
- Fully constructed of 0.75" HDPE for long-lasting beauty
- Euro-style frameless cabinet for ample storage space
- Hidden joinery for a beautiful exterior finish with no visible fasteners
- Matching interior and exterior finish for a flawless look
- One-piece, full overlay door with precision horizontal grooves within a stylized flat border
- Door and drawer have a finished beveled outside edge for an elegant profile
- Soft-close door hinges feature a hydraulic mechanism to close in complete silence
- Optional decorative end and back panels match the door profile
- Offered in 10 solid matte and 3 wood grain finishes (page 6)










MODERNO

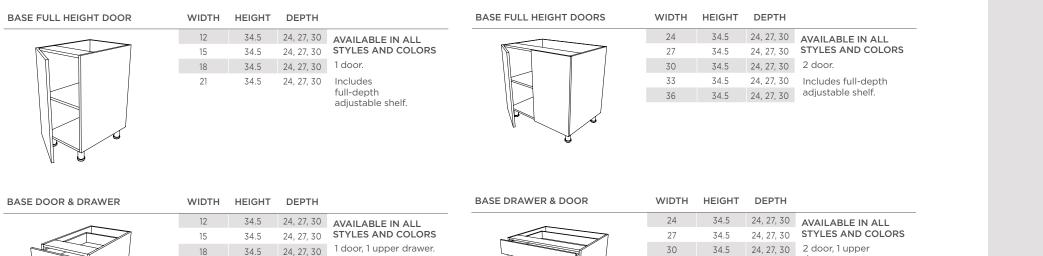
- The Moderno profile design is sleek, angular, and straightforward
- Fully constructed of 0.75" HDPE for long-lasting beauty
- Euro-style frameless cabinet for ample storage space
- Hidden joinery for a beautiful exterior finish with no visible fasteners
- Matching interior and exterior finish for a flawless look
- One-piece, full overlay door with precision horizontal grooves within a stylized flat border
- Door and drawer have a finished beveled outside edge for an elegant profile
- Soft-close door hinges feature a hydraulic mechanism to close in complete silence
- Optional decorative end and back panels match the door profile
- Offered in 10 solid matte and 3 wood grain finishes (page 6)







SPECIFICATIONS GUIDE BASE CABINETS





| | HEIGHT | DEITII | |
|----|--------|------------|--|
| 12 | 34.5 | 24, 27, 30 | AVAILABLE IN ALL |
| 15 | 34.5 | 24, 27, 30 | STYLES AND COLORS |
| 18 | 34.5 | 24, 27, 30 | 1 door, 1 upper drawer. |
| 21 | 34.5 | 24, 27, 30 | Includes full-depth adjustable shelf. |
| | | | |
| | | | |
| | | | |



| WIDTH | HEIGHT | DEPTH | |
|-------|--------|------------|---|
| 24 | 34.5 | 24, 27, 30 | AVAILABLE IN ALL |
| 27 | 34.5 | 24, 27, 30 | STYLES AND COLORS |
| 30 | 34.5 | 24, 27, 30 | 2 door, 1 upper |
| 33 | 34.5 | 24, 27, 30 | drawer. |
| 36 | 34.5 | 24, 27, 30 | Includes full -depth adjustable shelf. |
| | | | aujustable shell. |

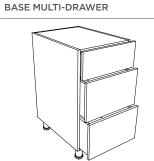




BASE MULTI-DRAWER







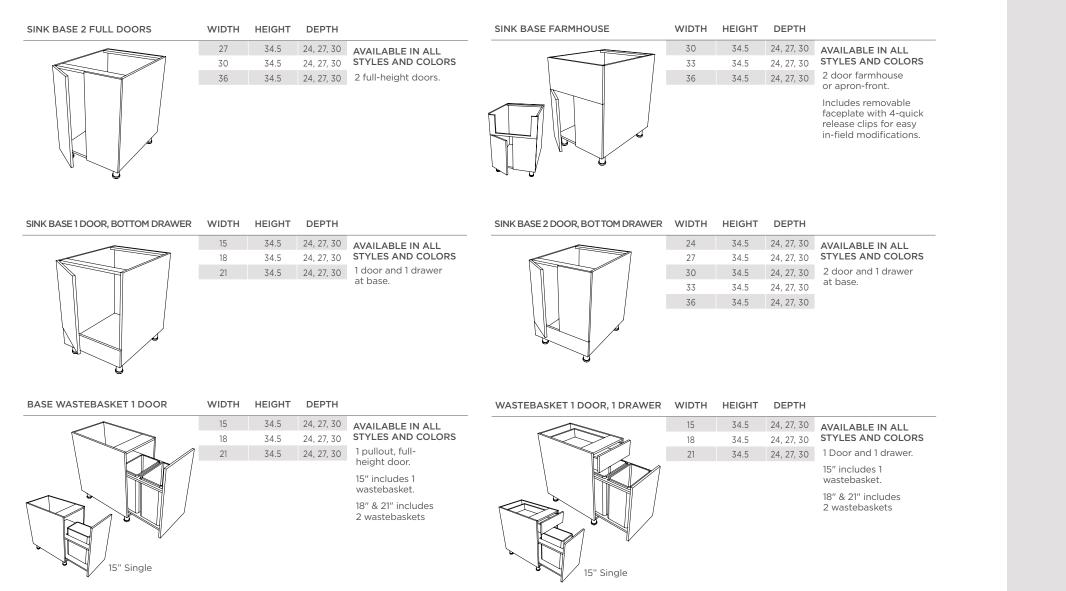
| WIDTH | HEIGHT | DEPTH | |
|-------|--------|------------|-------------------|
| 12 | 34.5 | 24, 27, 30 | AVAILABLE IN ALL |
| 15 | 34.5 | 24, 27, 30 | STYLES AND COLORS |
| 18 | 34.5 | 24, 27, 30 | 3 drawer. |
| 21 | 34.5 | 24, 27, 30 | |
| 24 | 34.5 | 24, 27, 30 | |
| | | | |
| | | | |



17 INNOVATIONCABINETRY.COM

SPECIFICATIONS GUIDE BASE CABINETS

SPECIFICATIONS GUIDE BASE CABINETS

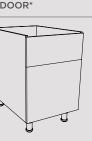


19 INNOVATIONCABINETRY.COM

GRILL BASE 1 DOOR*

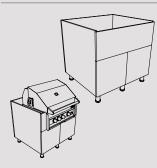
SPECIFICATIONS GUIDE BASE CABINETS

21



| | DEPTH | HEIGHT | WIDTH |
|--|--------|--------|-------|
| AVAILABLE IN ALL | 27, 30 | 34.5 | 15 |
| STYLES AND COLORS | 27, 30 | 34.5 | 18 |
| Grill base or side | 27, 30 | 34.5 | 21 |
| burner, 1 door. | | | |
| Includes removable faceplate with quick | | | |

release clips for easy in-field modifications.



GRILL BASE 2 DOOR*

WIDTH HEIGHT DEPTH

| 4 | 34.5 | 27, 30 | AVAILABLE IN ALL |
|---|------|--------|--|
| 7 | 34.5 | 27, 30 | STYLES AND COLORS |
| 0 | 34.5 | 27, 30 | Grill base or side |
| 3 | 34.5 | 27, 30 | burner, 2 door. |
| 6 | 34.5 | 27, 30 | Includes removable faceplate with quick |
| 9 | 34.5 | 27, 30 | release clips for easy |
| 2 | 34.5 | 27, 30 | in-field modifications. |

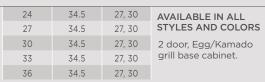
| BLE |
|-------|
| 5 AN |
| grill |
| abine |
| |
| |
| |
| 5 |

| IDTH | HEIGHT | DEPTH | | GRILL BASE EGG 1 DOOR |
|------|--------|--------|-------------------|-----------------------|
| 45 | 34.5 | 27, 30 | AVAILABLE IN ALL | |
| 48 | 34.5 | 27, 30 | STYLES AND COLORS | |
| 51 | 34.5 | 27, 30 | 4 door, grill | |
| 54 | 34.5 | 27, 30 | base cabinet. | |
| 57 | 34.5 | 27, 30 | | |
| 60 | 34.5 | 27, 30 | | |
| 63 | 34.5 | 27, 30 | | |
| | | | | |

| WIDTH | HEIGHT | DEPTH | |
|-------|--------|--------|---|
| 21 | 34.5 | 27, 30 | AVAILABLE IN ALL |
| 21 | 34.5 | 27, 30 | STYLES AND COLOR |
| | | | 1 door, Egg/Kamado grill base cabinet. |

GRILL BASE EGG 2 DOOR

WIDTH HEIGHT DEPTH





GRILL BASE EGG 1 DRAWER

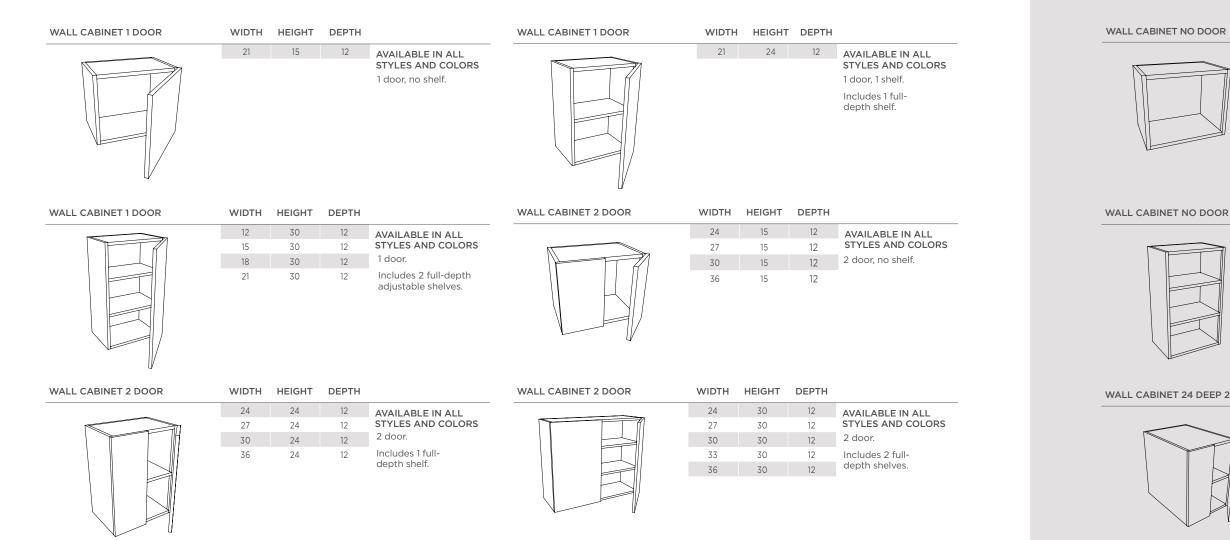
WIDTH HEIGHT DEPTH

36 19.5 36 AVAILABLE IN ALL STYLES AND COLORS 1 drawer, Egg/ Kamado grill

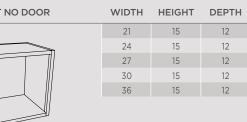
base cabinet.

*WARNING: All grills and side burners must be installed using an insulated liner to prevent damaging cabinets.

SPECIFICATIONS GUIDE WALL CABINETS



SPECIFICATIONS GUIDE WALL CABINETS



| DEITH | DEI III | III EI OIIII | |
|-----------------------|---------|--------------|--|
| 12 AVAILABLE IN ALL | 12 | 15 | |
| 12 STYLES AND COLORS | 12 | 15 | |
| 12 No door, no shelf. | 12 | 15 | |
| 12 | 12 | 15 | |
| 12 | 12 | 15 | |
| | | | |



WIDTH HEIGHT DEPTH

21

24 27

30

36

| 24 | 12 | AVAILABLE IN ALL |
|----|----|-----------------------|
| 24 | 12 | STYLES AND COLORS |
| 24 | 12 | No door. |
| 24 | 12 | Includes 1 full-depth |
| 24 | 12 | shelf. |
| | | |

| _ | | |
|---|----|------|
| Г | NO | DOOR |

| WIDTH | HEIGHT | DEPTH |
|-------|--------|-------|
| 12 | 30 | 21 |

18 30

24 30

21 30

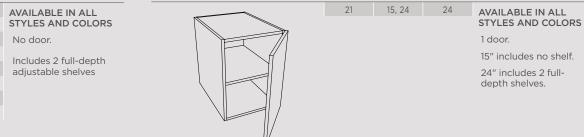
27 30

33 30 2 36 30

30 30 2

| AVAILABLE IN ALL STYLES AND COLORS |
|---|
| No door. |
| Includes 2 full-depth adjustable shelves |
| |

WALL CABINET 24 DEEP 1 DOOR WIDTH HEIGHT DEPTH



WALL CABINET 24 DEEP NO DOOR WIDTH HEIGHT DEPTH

21

27

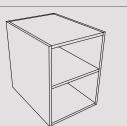
36

24

30

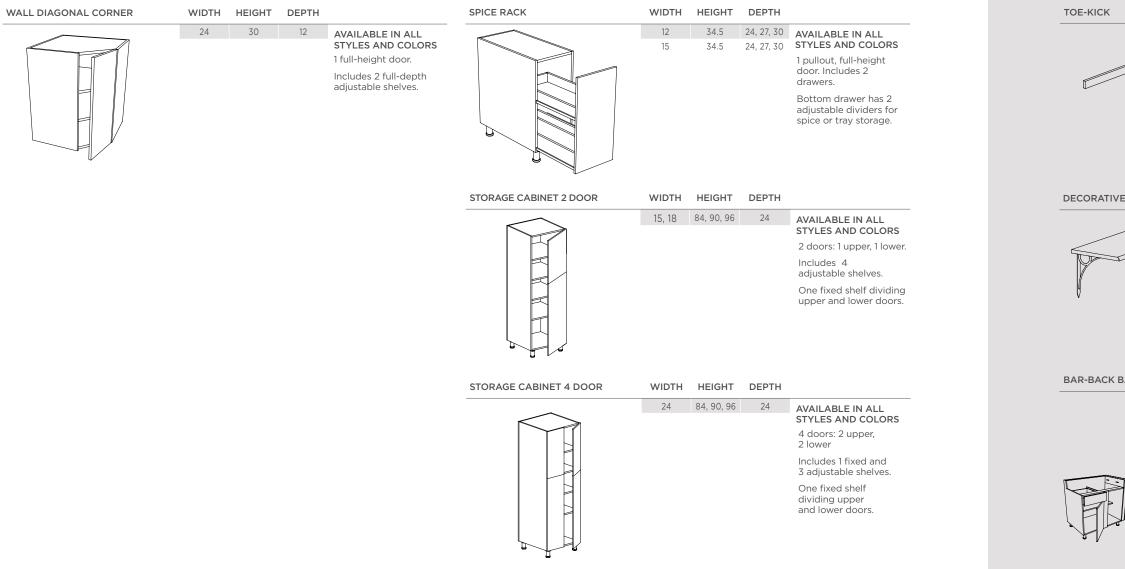
WALL CABINET 24 DEEP 2 DOOR WIDTH HEIGHT DEPTH

| | 15, 24 | 24 | AVAILABLE IN ALL |
|---|--------|----|---|
| , | 15, 24 | 24 | STYLES AND COLORS |
|) | 15, 24 | 24 | 2 door. |
| ; | 15, 24 | 24 | 15" Cabinet, no shelf |
| | | | 24″ Cabinet 1 full- depth adjustable shelf |



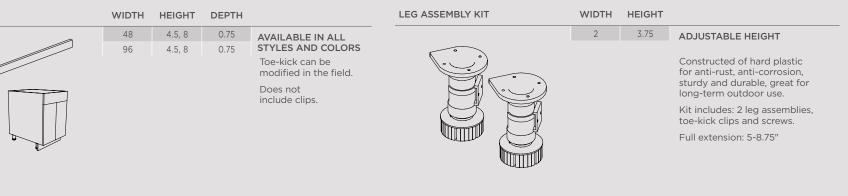
| 15, 24 | 24 | AVAILABLE IN ALL |
|--------|----|------------------------|
| 15, 24 | 24 | STYLES AND COLORS |
| 15, 24 | 24 | No door. |
| 15, 24 | 24 | 15" includes no shelf. |
| 15, 24 | 24 | 24" includes 1 full- |
| | | depth shelf. |
| | | |

SPECIFICATIONS GUIDE WALL & STORAGE CABINETS



23 INNOVATIONCABINETRY.COM

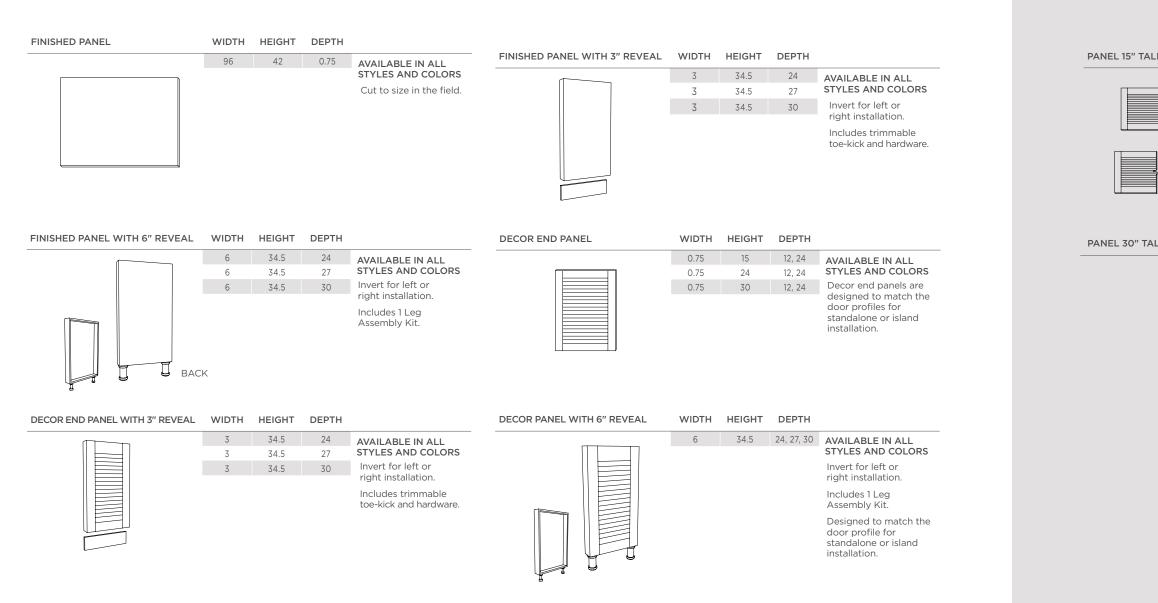
SPECIFICATIONS GUIDE ACCESSORY





| BASE RETURN | WIDTH | HEIGHT | DEPTH | | FINISHED PANEL | WIDTH | HEIGHT | DEPTH | |
|-------------|-------|--------|-------|----------------------|----------------|--------|--------|-------|---------------------------|
| | 15 | 36 | 3 | AVAILABLE IN ALL | | 12, 24 | 15 | 0.75 | AVAILABLE IN ALL |
| | 21 | 36 | 3 | STYLES AND COLORS | | 12, 24 | 24 | 0.75 | STYLES AND COLORS |
| | 24 | 36 | 3 | Required use with | | 12, 24 | 30 | 0.75 | Cut to size in the field. |
| | 27 | 36 | 3 | bar-back blind base. | | | | | |
| | 30 | 36 | 3 | | | | | | |
| ש וו | 33 | 36 | 3 | | | | | | |
| | 36 | 36 | 3 | | | | | | |







| ALL | WIDTH | HEIGHT | DEPTH | | PANEL 24" TALL | WIDTH | HEIGHT | DEPTH | |
|-----|-------|--------|-------|--|----------------|------------|-------------------|-------|--|
| | 21 | 15 | 0.75 | AVAILABLE IN ALL | | 21 | 24 | 0.75 | AVAILABLE IN ALL |
| | 24 | 15 | 0.75 | STYLES AND COLORS Decor end panels are designed to match the door profiles for standalone or | | 24 24 0.75 | STYLES AND COLORS | | |
| | 27 | 15 | 0.75 | | | 27 | 24 | 0.75 | Decor end panels are |
| | 30 | 15 | 0.75 | | | 30 | 24 | 0.75 | designed to match the door profiles |
| | 36 | 15 | 0.75 | | | 36 | 24 | 0.75 | for standalone or |
| | | | | island installation. | | | | | island installation. |

| LL | WIDTH | HEIGHT | DEPTH | | PANEL 36" TALL | WIDTH | HEIGHT | DEPTH | |
|----|-------|--------|-------|--|----------------|-------|--------|-------|--|
| | 2 | 30 | 0.75 | AVAILABLE IN ALL | | 12 | 36 | 0.75 | AVAILABLE IN ALL |
| | 15 | 30 | 0.75 | STYLES AND COLORS | | 15 | 36 | 0.75 | STYLES AND COLORS |
| | 18 | 30 | 0.75 | Decor end panels are | | 18 | 36 | 0.75 | Decor end panels are |
| | 21 | 30 | 0.75 | designed to match the door profiles | | 21 | 36 | 0.75 | designed to match the door profiles |
| | 24 | 30 | 0.75 | for standalone or | | 24 | 36 | 0.75 | for standalone or |
| | 27 | 30 | 0.75 | island installation. | | 27 | 36 | 0.75 | island installation. |
| | 30 | 30 | 0.75 | | | 30 | 36 | 0.75 | |
| | 33 | 30 | 0.75 | | | 33 | 36 | 0.75 | |
| | 36 | 30 | 0.75 | | | 36 | 36 | 0.75 | |
| | 39 | 30 | 0.75 | | | 39 | 36 | 0.75 | |
| | 42 | 30 | 0.75 | | | 42 | 36 | 0.75 | |
| | 45 | 30 | 0.75 | | | 45 | 36 | 0.75 | |
| | 48 | 30 | 0.75 | | | 48 | 36 | 0.75 | |
| | 51 | 30 | 0.75 | | | 72 | 36 | 0.75 | |
| | 54 | 30 | 0.75 | | | 96 | 36 | 0.75 | |
| | 57 | 30 | 0.75 | | | | | | |
| | 60 | 30 | 0.75 | | | | | | |
| | 63 | 30 | 0.75 | | | | | | |
| | 72 | 30 | 0.75 | | | | | | |
| | 96 | 30 | 0.75 | | | | | | |



BAR-BACKS



Endura bar-back cabinetry is designed with a raised 6" high backsplash. This raised cabinet back allows the cantilevering of countertop material to create a bar-height counter. A bar-back cabinet can help create a definition between the kitchen and the rest of the outdoor living area.

Endura bar-backs are seamlessly built into the side of the cabinet base. This unique build provides cabinet strength and durability with a flawless finish.

BAR-BACKS ARE AVAILABLE IN THE FOLLOWING CABINETS All Base Cabinets | Sink Bases | Multi Drawer Cabinets | Wastebaskets | All Grill Bases

Bar-back cabinets have optional Décor End and Back panels to match the door profile for standalone or island installation. Décor End and Back panels compliment the door profile and are factory installed.

To order, choose SKUs with DL (Décor Left), DR (Décor Right), or B (Decor Both Ends) in the SKU nomenclature.

Décor End Back panels are an accessory purchased separately and installed in the field.



Reference the Endura Specification Book for detailed information.

SPECIFICATIONS GUIDE ENDURA FUSIONS

Endura Outdoor Fusions are cabinet combinations grouped to create beautiful, functional layouts. Create your own perfect combination or borrow one of these, and start living outdoors! Combinations do not include, counter tops, grills or appliances. 🖘 All Endura combinations ship in 7-10 days after order is placed.

| ADAGIO | | | | |
|----------------|-----------------|------------|---|---|
| | WIDTH | 96 | AVAILABLE IN ALL ST | YLES AND COLORS |
| | HEIGHT DEPTH | 34.5 | (1) EN-B36-27-DL (1) EN-BG42-27 (1) EN-BWB18-27-PF-DR (1) EN-TK-96 (1) EN-TK-48 | ISLAND OPTION (1) EN-DEB9630 (1) EN-TK96 |
| GRILL KING | | | | |
| | WIDTH | 126 | AVAILABLE IN ALL ST | YLES AND COLORS |
| | HEIGHT DEPTH | 34.5 27 | To be used with stand | |
| | | | Cabinets flank both sid | les of the grill. |
| | | | (1) EN-B24-27 (1) EN-BWB21-27-PS FREESTANDING 36" GRIL (1) EN-B24-27 (1) EN-DB21-3-27 (2) EN-TK96 (1) EN-TK48 | L |
| FREEMONT | | | | |
| | WIDTH | 72 | AVAILABLE IN ALL ST | YLES AND COLORS |
| | HEIGHT DEPTH | 34.5 | (1) EN-BWB15-27-PF-DL (1) EN-BG42-27 (1) EN-DB15-3-27-DR (1) EN-TK48 (1) EN-TK96 | ISLAND OPTION (1) EN-DEB7230 (1) EN-TK96 |

SPECIFICATIONS GUIDE ENDURA FUSIONS



10-mm

PARKWAY

| LEFT WIDTH | 96 | AVAILABLE IN ALL STYLES AND COLORS | | | | |
|-------------|------|--|---|--|--|--|
| HEIGHT | 34.5 | | | | | |
| RIGHT WIDTH | 96 | SHOWN AS RIGHT SIDE PENINSULA | | | | |
| | | (1) EN-SB30-27 (1) EN-BWB21-27-PF (1) EN-BBC45-27-RF | (1) EN-B12-27-L (1) EN-BG42-27 (1) EN-DB15-2-27 (2) EN-F330 (4) EN-TK96 (1) EN-DEB9630 | | | |

UPTOWNER

| WIDTH | 60 | AVAILABLE IN ALL | BLE IN ALL STYLES AND COLORS | | | | |
|--------|------|------------------|------------------------------|--|--|--|--|
| HEIGHT | 34.5 | | | | | | |
| DEPTH | 27 | (1) EN-BWB18-PF | ISLAND OPTION | | | | |
| | | (1) EN-BG42-27 | (1) EN-DEB6030 | | | | |
| | | (1) EN-TK96 | (1) EN-TK96 | | | | |
| | | (1) EN-TK48 | | | | | |
| | | | | | | | |



TROPICALE

| WIDTH | 96 | AVAILABLE IN ALL STYLES AND COLO | | | | |
|--------|------|----------------------------------|----------------|--|--|--|
| HEIGHT | 34.5 | | | | | |
| DEPTH | 27 | (1) EN-B21-27-L | ISLAND OPTION | | | |
| | | (1) EN-B18-27-L | (1) EN-DEB9630 | | | |
| | | (1) EN-BG36-27 | (1) EN-TK96 | | | |
| | | (1) EN-BWB21-27-PS | | | | |
| | | (2) EN-TK96 | | | | |
| | | | | | | |

SPECIFICATIONS GUIDE ENDURA FUSIONS







| SOMMERSET |
|-----------|
|-----------|

| WIDTH | 66 | AVAILABLE IN ALL | STYLES AND COLORS |
|--------|------|--------------------|-------------------|
| HEIGHT | 34.5 | | |
| DEPTH | 27 | (1)EN-BG15-27-L | ISLAND OPTION |
| | | (1) EN-BG36-27 | (2) EN-DEB3330 |
| | | (1) EN-BWB15-27-PS | (1) EN-TK96 |
| | | (1) EN-TK48 | |
| | | (1) EN-TK96 | |
| | | | |

BUNGALOW

| WIDTH | 96 | AVAILABLE IN AL | L STYLES AND COLORS |
|--------|------|--------------------|---------------------|
| HEIGHT | 34.5 | (1) EN DOOL 07 1 | |
| DEPTH | 27 | (1) EN-BG21-27-L | ISLAND OPTION |
| DEITII | 27 | (1) EN-B18-27-L | (1) EN-DEB9630 |
| | | (1) EN-BG36-27 | (1) EN-TK96 |
| | | (1) EN-BWB21-27-PS | |
| | | (1) EN-TK96 | |
| | | (1) EN-TK48 | |
| | | | |

BERMUDA

| AVAILABLE IN ALL STYLES AND COLORS | | | WIDTH | | |
|------------------------------------|---|------------------|--------|--------|--|
| | 34.5 | | HEIGHT | HEIGHT | |
| D OPTION | (1) EN-B18-27-L | 27 | DEDTH | | |
| -DEB7230 | (1) EN-BG36-27 | 27 | DEFTH | | |
| -TK96 | (1) EN-B18-27-R | | | | |
| | (1) EN-TK96 | | | | |
| | (1)EN-TK48 | | | | |
| ID OPTION -DEB7230 | (1) EN-B18-27-L (1) EN-BG36-27 (1) EN-B18-27-R (1) EN-TK96 | 72 34.5 27 | | | |

SPECIFICATIONS GUIDE ENDURA FUSIONS



| WIDTH | 72 | AVAILABLE IN ALL STYLES AND COLORS | |
|--------|------|---|--|
| HEIGHT | 34.5 | | |
| DEPTH | 27 | (1) EN-BG18-27-L-DL ISLAND OPTION (1) EN-BG36-27 (1) EN-DEB7230 | |
| | | (1) EN-B18-27-RF-DL (1) EN-TK96 (1) EN-TK96 (1) EN-TK48 | |



| | \bigcap | | 0 | | PI |
|-----|-----------|---|---------------------------------------|---|----|
| *** | | 5 | هــــــــــــــــــــــــــــــــــــ | 5 | |

BOUNTY

ADVENTURER

| WIDTH | 66 | AVAILABLE IN ALL STYLES AND COLORS | |
|--------|------|--|---|
| HEIGHT | 34.5 | To be used with st | tand along grill |
| DEPTH | 27 | | th sides of the grill. |
| | | (1) EN-BG15-27-L (1) EN-BG36-27 (1) EN-B15-27-R (1) EN-TK96 | ISLAND OPTION (2) EN-DEB3330 (1) EN-TK96 |

(1)EN-TK48

THE CLASSIC

| LEFT WIDTH | 66 | AVAILABLE IN ALL STYLES AND COLORS | |
|-------------|------|------------------------------------|--|
| HEIGHT | 34.5 | SHOWN AS A LEFT SIDE PENINSULA | |
| RIGHT WIDTH | 96 | SHOWN AS A LEFT SIDE PENINSULA | |
| | | (1) EN- DB15-3-27 (1) EN-F330 | |
| | | (1) EN-SB24-27 (2) EN-DEB3330 | |
| | | (1) EN-F330-27 (1) EN-TK-96 | |
| | | (1) EN-BBC39-27-L | |
| | | (1) EN-BG45-27 | |
| | | (1) EN-B12-27-R | |
| | | (2) EN-TK-96 | |
| | | | |



INFORMATION

MAXIMUM RESILIENCY MEANS MINIMAL MAINTENANCE

Endura cabinetry is built to be UV and weather resistant. Crafted from highdensity polyethylene (HDPE), Endura is built to withstand rigorous daily outdoor and indoor use. To keep Endura cabinetry looking good, follow these simple cleaning instructions.

GENERAL CARE CARE

- Clean regularly with a standard soap and water solution and a soft cotton cloth.
- Acceptable cleaners: 10% chlorine bleach dilution, hand washing liquid soap, glass cleaner, ammonia, furniture polish.
- If debris or grease appears on the surface, spray the affected area with a garden hose. If necessary, remove excess dirt and debris by scrubbing with a soft bristle brush or sponge.
- Allow the material to air dry or use a soft towel to remove excess moisture.
- A pressure washer with no greater than 1500 PSI may be used to remove dirt, dust, or other types of airborne particulates. Use a wide angled (40° >) spray nozzle and do not direct the sprayer less than 8" from the cabinetry surface.

AVOID THE FOLLOWING CLEANING PRODUCTS

- Chemical cleaners, sprays, and hard scrubbers.
- Spic & Span which contains abrasives Sodium Carbonate and Sodium Silicate.
- Tilex which contains Sodium Hypochlorite.
- Comet which contains abrasives Calcium Carbonate and Sodium Carbonate.

HARDWARE CLEANING CARE

Decorative surface hardware such as drawer and door pulls, and knobs should be stainless steel, with stainless steel screws for best results. Refer to the hardware manufacturer's recommendations for the cleaning of stainless steel hardware.

Hinges and optional soft-close glides require little to no maintenance. Should dust or debris appear on the surface of a hinge or glide, remove using a soft bristle brush or toothbrush.

Apply spray lubricant such as WD-40 to the hinge. Then open and close the cabinet door a few times so the lubricant can work into the hinge while its parts are in motion.

CAUTION: Storing open containers of caustic chemicals inside the cabinets can be corrosive to the hinges.

7-10 DAY DELIVERY

Quicker turn around time equal faster revenue influx. Innovation Cabinetry is committed to providing a 7-10 Day Delivery Guarantee for most orders upon order confirmation and payment. Fast delivery allows you to keep revenue flowing and show your customers you are committed to their projects.

ASSEMBLY

Endura products are fully assembled for efficient transport and the preservation of goods during transportation. As made-to-order cabinetry, there are no refunds or returns on Endura products. Your Innovation Sales Account Manager can provide ordering and design assistance to ensure order accuracy.

EASY INSTALLATION

Your Endura outdoor kitchen arrives fully assembled. Installation is straightforward using standard hand tools. Some installations can be installed in as little as one day.



RECYCLE | REUSE | REPURPOSE

Innovation Cabinetry is working hand in hand with our HDPE supplier to ensure we manufacture our products responsibly. Through the TAKE-BACK Program, we can recycle 90% of our refuse from the manufacturing process into usable post-industrial products.

Creating a recycling program with our supplier enables us to reduce the burden on landfills while minimizing our demand for new raw materials.

Once the HDPE scraps from the manufacturing process are collected, they are returned to the supplier and entered into their recycling process. Once processed, the material is sold to third parties or reused by other manufacturers.



WARRANTY

ENDURA CABINETS LIFETIME LIMITED WARRANTY

Thank you for purchasing Innovation Cabinetry, LLC's high-quality cabinetry products! We trust that our products will bring you many years of outstanding service and appearance.

Innovation Cabinetry, LLC warrants that Endura cabinetry products shall be free from defects in material and workmanship under the following conditions:

This Warranty applies only to first quality High-Density Polyethylene (HDPE) cabinet carcasses, doors, drawers, and shelves manufactured by Simmetry Manufacturing, LLC, for Innovation Cabinetry, LLC, purchased from an authorized retailer. It is only applicable to properly installed products used in residential applications within the United States by the original purchaser, and it is not transferable. Hinges and leveling legs are provided with a five (5) year limited warranty. Optional factory-installed metal drawer glides have a two (2) year limited warranty. Both warranties are subject to the same conditions, exclusions, and limitations detailed herein.

This Warranty does not cover normal wear and tear, accidents, spills, improper cleaning, misuse, improper installation, abuse, accidents, negligence, alterations, unauthorized repairs, commercial use, exposure or contact with caustic chemicals, and any other cause of damage unrelated to a defect in workmanship or material. In addition, environmental conditions, lighting, and surrounding colors can affect the perception of the colored finish and sunlight and other conditions can cause natural aging of the finish. These are not defects covered by this Warranty.

Under the terms of this Warranty, Innovation Cabinetry, LLC, in its sole discretion, will determine the appropriate remedy and will either repair or replace the defective item or parts. Refunds are generally not available. Innovation Cabinetry, LLC cannot guarantee that these replacements will match the residential application's original components' colors, hues, sheens, textures, finish, or appearance.

The repair or replacement of an item or part does not extend the duration of the warranty period or start a new warranty period. In-home inspection fees, transportation of the product to and from the retail store, and to and from Innovation Cabinetry, LLC, if required for repairs are the responsibility of the purchaser.

HDPE is a manufactured product sourced by Simmetry Manufacturing, LLC. Colors are subject to availability and may be changed or discontinued over time. Innovation Cabinetry, LLC reserves the right to alter design, specifications, and material without obligation to make similar changes to products previously manufactured.

If a warranty claim is filed after a product or color is discontinued, Innovation Cabinetry, LLC reserves the right to honor the Warranty in one of the following fashions:

To replace the affected component with a new component of the same style.

- To replace the affected component and any other component(s) in the residential application to achieve a reasonably uniform appearance with a similar and comparable product style to the initially purchased style.
- Refund the purchase price of the defective component.

This Warranty is provided only under the following conditions:

Proper safeguards are incorporated in the use and care of cabinets in accordance with local building codes and Innovation Cabinetry's Installation Guide and Cabinet Cleaning and Care Guidelines including:

- 1. Proper installation
- 2. Protection against contact with extreme heat and harmful substances.
- 3. Adherence to appliance manufacturers' specifications for installation and ventilation of cabinets.

This Warranty shall become void if the cabinets are in any way modified, improperly installed, or damaged before or during the installation process.

THE LIMITED WARRANTY IS THE EXCLUSIVE WARRANTY OF INNOVATION CABINETRY, LLC. THIS LIMITED WARRANTY IS EXTENDED IN LIEU OF AND TO THE EXCLUSION OF ALL OTHER WARRANTIES, EXPRESS, IMPLIED, OR STATUTORY, INCLUDING ANY IMPLIED WARRANTY OF MERCHANTABILITY OR FITNESS FOR A PARTICULAR PURPOSE. IN NO EVENT SHALL INNOVATION CABINETRY, LLC'S LIABILITY EXCEEDS THE BUYER'S PURCHASE PRICE. THE LIMITED WARRANTY RUNS ONLY TO THE ORIGINAL END-USER OF THE PRODUCTS. THE LIMITED WARRANTY IS NOT INTENDED TO, AND DOES NOT, RUN TO ANY SUBSEQUENT BUYER OR END-USER, NOR TRANSFERRED TO ANY OTHER PERSON, UNLESS OTHERWISE SPECIFICALLY STATED IN WRITING BY AN OFFICER OF INNOVATION CABINETRY, LLC. IN NO EVENT SHALL INNOVATION CABINETRY, LLC BE LIABLE TO THE END-USER OR ANY THIRD PARTY FOR SPECIAL, COLLATERAL, INCIDENTAL, CONSEQUENTIAL OR PUNITIVE DAMAGES.

This Warranty gives you specific legal rights, and you may have other rights, which vary from state to state. Some states do not exclude or limit incidental or consequential damages, so the above limitations or exclusions may not apply.

SUBMITTING A CLAIM

- Provide the original dated sales receipt with the names and sizes of the products claimed as proof of purchase from an Innovation Cabinetry Dealer.
- Include photographs from multiple angles and close-ups of the damage/s with an explanation of the claim, including sizes and type of the products.
- Submit the claim with attachments to customerservice@innovationcabinetry.com or Innovation Cabinetry, 7030 Anderson Road; Tampa, FL 33617.
- Replacement of affected cabinet, parts, or components is at the sole discretion of Innovation Cabinetry, LLC.



CUSTOMER CARE

FOR THE HOMEOWNER InnovationCabinetry.com

Our website offers many ways to inspire you to live outdoors with solutions in beautiful outdoor cabinetry. Highlights include:

- View inspirational designs and photos
- Visual details of door by style
- Consumer education about cabinetry care and our lifetime warranty

FOR DESIGNERS AND DEALERS

InnovationCabinetry.com

If you're not currently registered for InnovationCabinetry.com, you could be missing important product and brand information. It's guick and easy, so visit the site and register today. It will enable you to:

- Place an Ready-to-Assemble (RTA) order or download the Endura order form 24-7
- Download or order product literature, like the product brochure, specification, and price books
- Access state-of-the-art design resources; 2020 Design and SketchUp libraries
- Order color swatches and door samples, and more from the shopping cart or Endura order form

CUSTOMER CARE RESOURCES

Electronic means are convenient, but sometimes you need to talk to someone.

At Innovation Cabinetry, every account may be assigned a Sales Account Manager who is there to help. Your Sales Account Manager can:

- Place an order
- Follow up on orders or track delivery progress
- Discuss product situations or address invoice questions
- Assist with designs and quotes

Additional assistance is available through Customer Service: Tampa: 888.206.1088 Dallas: 888.290.9770 Email: customerservice@innovationcabinetry.com

Your Innovation Cabinetry Sales Account Manager is there to help you every step of the way. Make sure to contact them whenever you have questions, concerns, or need information.

WHAT YOU NEED TO KNOW

Endura pairs quality USA craftsmanship with cutting-edge innovation. Constructed in HDPE, this outdoor kitchen collection offers elegance with casual sophistication.

Careful detailing has gone into the design and execution of each piece, from the well-crafted door embossing and edging to the innovative, patented hidden joinery technology for solid joints. The innovative materials, advanced manufacturing, and thoughtful design allow Endura to synthesize classic styling with a modern twist.



DURABLE CONSTRUCTION

The 0.75" marine-grade HDPE is UV and weather-resistant. Cabinets will never rot, delaminate, or splinter and never need refinishing.



INNOVATIVE TECHNOLOGY Uniquely constructed with an hidd Uniquely constructed with an hidden patented joinery technology for a beautiful finish with no visible fasteners.



MADE IN THE USA

Discover the excellence of American made outdoor cabinetry. Endura is manufactured and hand-assembled in Tampa, Florida with materials sourced from American companies.



LIMITED LIFETIME WARRANTY

Assures the cabinetry you are buying is of good quality and without manufacturing defects, for years of worry-free enjoyment.



EASY TO CLEAN

Easy-to-clean surfaces means you spend more time enjoying your cabinetry and less time cleaning them.



100% RECYCLABLE

HDPE has a recycling code of 2, which means at the end of its lifetime, it is easily recycled into usable products for home and garden.



We are a proud member of the National Kitchen & Bath Association (NKBA), a non-profit trade group that promotes professionalism in the kitchen and bath industry.



INNOVATION CABINETRY

7030 Anderson Road | Tampa, Florida 33634 727-535-7667 | 888-206-1088 | fax 813-884-0007 | info@innovationcabinetry.com

Endura is manufactured for Innovation Cabinetry by Simmetry Manufacturing; Tampa, Florida.

GET SOCIAL WITH US:



