

PRODUCT CATALOG

# TABLE OF CONTENTS

Welcome
Diamond Difference
Quality Standard Features
Craftsman Collection
Classic Collection
Urban Collection
Base Standard Specifications Guide
Tall Cabinet Specifications Guide    34
Wall Cabinet Specifications Guide    35-40
Accessory & Molding Specifications Guide
Information-Disclaimer & General Care
Warranty & Returns
Customer Care

SPECIAL NOTE: Throughout this brochure, the product names are intended to evoke the color and style of the material only and are not intended to indicate or describe the materials used in cabinetry manufacturing.

© 2023 Innovation Cabinetry LLC. All Rights Reserved. No image or information published in this publication may be reproduced, transmitted or copied (other than for the purposes of fair dealing, as defined in the Copyright Act 1968) without the express written permission of Innovation Cabinetry, LLC.





Innovation Cabinetry carefully crafts our selection of cabinetry using only the most desirable designs and colors. As a result, our cabinet collections are unsurpassed in their beauty, form, and function.



Engineered using premium materials and constructed to the highest industry standards, we strive to provide quality you can trust. We proudly stand behind our products and your investment.



While style and strength are essential, they are nothing without ensuring safety. Our products are Carb2 Compliant, meeting and exceeding strict standards set for formaldehyde emissions. As a family-owned business, we believe a healthy family is a happy family.

# INNOVATION CABINETRY

We are an American company headquartered in Tampa, Florida. We manufacture, source, and distribute high-quality cabinetry for designers, contractors, and builders. Our mission is to ensure our products are expertly crafted to last a lifetime.



# DIAMOND DIFFERENCE

Style, strength, and safety are the hallmarks of our Diamond Difference. We uphold these high standards to ensure the cabinets you receive are beautiful, functional, and will last a lifetime.

#### SUSTAINABLY SOURCED PREMIUM WOOD

Each piece of Innovation Cabinetry is constructed of premium wood legally harvested from certified forests. Sustainably sourced prime timber not only fulfills our commitment to quality materials but exemplifies our sense of responsibility to the environment. You can see the premium character in the natural, never-bleached surface of every cabinet we create.

#### A FINISH THAT'S COMPLETE

A performance or product is only complete once it has received that perfect finishing touch. From the faces of our cabinets to the matching interiors, every Innovation Cabinetry product receives our multi-step finishing process to ensure a beautiful, lasting surface for your home. We use the highest quality materials on the market, including Sherwin Williams paints, followed by a UV finish to prevent fading and provide superior scratch resistance.

#### CONCERN FOR YOUR HEALTH

Innovation Cabinetry designs our products with homeowners in mind. While style and strength are essential, they are nothing without ensuring your safety. Our products are CARB2 compliant, meaning they have met and exceeded the strict standards for formaldehyde emissions. We are continually refining our production process to provide the cleanest possible products for your home.

#### THE SOUND OF SILENCE

Sometimes the thing that matters the most is what's missing. With soft-close hinges and soft-close under-mount drawer glides, there won't be any slamming doors or rattling dishware. Our soft-close hardware uses natural oils to provide the effect instead of components easily broken after repeated uses. These superior hinges and glides are standard on all of our products.

#### IMPECCABLE STYLE, EXPANSIVE STORAGE

No matter which style of cabinet you choose, you'll be enjoying a frameless interior that provides more storage than standard framed cabinets. Drawer space is higher and deeper, and both base and wall cabinets provide 15% more storage space without the additional lip that framing requires.

#### QUALITY TESTED, THEN TESTED AGAIN

Without function, form is irrelevant. The functionality of our cabinets has been proven. Our soft-close glides have been tested over 50,000 times. Our 6-way adjustable hinges have been tested twice that many, the equivalent of two lifetimes of use.

#### STRENGTH OF SUBSTANCE AND STRUCTURE

Innovation Cabinetry believes in not just meeting standards but exceeding them. Our furniture-grade wood components are all 3/4", fifty percent thicker than the industry standard. We provide metal corner brackets to ensure strength and stability in all of our base cabinets. Dovetail joints, dado channels, and dowels offer security between interlocking parts and are a beautiful example of the exquisite craftsmanship behind our cabinetry.





# STANDARD FEATURES

Multi-layered finished doors have a solid wood frame and MDF center panel. MDF center panel minimizes expansion and contraction for minimal cracking.

> Mortise and tenon door and drawer joints for robust and durable construction.

The 6-way adjustable \_ soft-close hinges allow doors to close silently and smoothly.

3/4" thick plywood shelf has six finished sides and four metal shelf clips to withstand heavy items.

Full access frameless cabinets allow for ample storage.



Interior metal support brackets reinforce corners and create a stable and long-lasting foundation.

Solid wood drawer construction with four corner dovetail joints, the strongest joints used in cabinetry.

Concealed under-mount drawer

The 3/4" plywood box panel

Concealed quick-release door hinges for swift and easy door removal for complete access.





Carb 2 compliant certified to meet reduced emission standards for a safe environment. See page 40 for more information.

# CRAFTSMAN COLLECTION SHAKER WHITE

- Shaker-style frameless cabinets with minimal detailing and a low profile
- Five-piece, solid wood frame doors have a robust mortise and tenon construction
- Solid wood drawers with dovetail joints
- Soft-close door and drawer mechanism
- 6-way adjustable hinges
- Concealed under-mount drawer glides with full extension
- 3/4" furniture-grade plywood construction
- Two interior metal corner supports on cabinet base
- Durable multi-layered painted drawer fronts and doors
- Matching interior and exterior finish
- Offered with a glass front option (glass and clips not included)
   Decorative trim and molding available, see pages 41-44





7 INNOVATIONCABINETRY.COM



4



# CRAFTSMAN COLLECTION IMPERIAL BLUE

- Shaker-style frameless cabinets with minimal detailing and a low profile
- Five-piece, solid wood frame doors have a robust mortise and tenon construction
- Solid wood drawers with dovetail joints
- Soft-close door and drawer mechanism
- 6-way adjustable hinges
- Concealed under-mount drawer glides with full extension
- 3/4" furniture-grade plywood construction
- Two interior metal corner supports on cabinet base
- Durable multi-layered painted drawer fronts and doors
- Matching interior and exterior finish
- Offered with a glass front option (glass and clips not included)
   Decorative trim and molding available, see pages 41-44









# CRAFTSMAN COLLECTION STORM GRAY

- Shaker-style frameless cabinets with minimal detailing and a low profile
- Five-piece, solid wood frame doors have a robust mortise and tenon construction
- Solid wood drawers with dovetail joints
- Soft-close door and drawer mechanism
- 6-way adjustable hinges
- Concealed under-mount drawer glides with full extension
- 3/4" furniture-grade plywood construction
- Two interior metal corner supports on cabinet base
- Durable multi-layered painted drawer fronts and doors
- Matching interior and exterior finish
- Offered with a glass front option (glass and clips not included)
   Decorative trim and molding available, see pages 41-44











# CRAFTSMAN COLLECTION PEARL WHITE

- Shaker-style frameless cabinets with minimal detailing and a low profile
- Five-piece, solid wood frame doors have a robust mortise and tenon construction
- Solid wood drawers with dovetail joints
- Soft-close door and drawer mechanism
- 6-way adjustable hinges
- Concealed under-mount drawer glides with full extension
- 3/4" furniture-grade plywood construction
- Two interior metal corner supports on cabinet base
- Durable multi-layered painted drawer fronts and doors
- Matching interior and exterior finish
- Offered with a glass front option (glass and clips not included)
   Decorative trim and molding available, see pages 41-44









# CLASSIC COLLECTION CLASSIC WHITE

- Frameless cabinet with raised panel doors for classical styling
- Five-piece, solid wood frame doors have a robust mortise and tenon construction
- Solid wood drawers with dovetail joints
- Soft-close door and drawer mechanism
   6-way adjustable hinges

- 3/4" furniture-grade plywood construction.
  Concealed under-mount drawer glides with full extension
- Two interior metal corner supports on cabinet base
- Durable multi-layered painted drawer fronts and doors
- Matching interior and exterior finish
- Offered with a glass front option (glass and clips not included)
- Decorative trim and molding available, see pages 41-44







# CLASSIC COLLECTION MADURO

- Frameless cabinets with raised panel doors for classical styling
- Five-piece, solid wood frame doors have a robust mortise and tenon construction
- Solid wood drawers with dovetail joints
- Soft-close door and drawer mechanism
  6-way adjustable hinges
- 3/4" furniture-grade plywood construction
- Concealed under-mount drawer glides with full extension
- Two interior metal corner supports on cabinet base
- Durable multi-layered painted drawer fronts and doors
- Matching interior and exterior finish
- Offered with a glass front option (glass and clips not included)
- Decorative trim and molding available, see pages 41-44











# URBAN COLLECTION

# CABINETRY THAT BRIDGES A WORLD OF DESIGN AND STYLE

The Urban Collection is masterfully crafted with the utmost attention to detail. Whether it's subtle textures or bold arousing colors, each adds an intriguing depth and visual interest to a room.



: ...





# STANDARD FEATURES

- Full overlay flat door and corresponding drawer front made of 3/4" eco-friendly furniture board.
- Door and drawers are finished with a durable TFL (thermally fused laminate) with matching edge banding.
- 6-way adjustable soft-close concealed door hinges allow doors to close silently and smoothly.
- 3/4" thick plywood shelf with six finished sides and four metal shelf clips to withstand heavy items.
- Non-toxic surface is safe, durable, and easy to clean.



- Interior metal support brackets reinforce corners and create a stable and long-lasting foundation.
- Slim 1/2" double-walled metal drawer with a 5/8" plywood bottom and rear panel supports.
- \_ Full extension concealed undermount glides support weights up to 75 lbs.
- Sturdy 3/4" white plywood box construction with a white TFL interior and exterior finish for clear visibility of cabinet contents.
- Full access frameless cabinets allow for ample storage.
- Matching toe-kick and side panels sold separately.



CA compliant meets and eeds high industry standards.



Carb 2 compliant certified to meet reduced emission standards CarbZ for a safe environment.

# URBAN COLLECTION WOODGRAINS

- Solid 3/4" eco-friendly engineered furniture board flat panel doors and drawer fronts
- Doors feature a double-sided "feel wood" surface texture with matching edge-banding
- 6-way adjustable soft-close doors
- Full overlay frameless cabinets
- Non-toxic surface is safe, durable, and easy to clean
- Sturdy 3/4" white plywood box construction
- 3/4" plywood shelves with a 6-sided finish and metal supports
- Slim 1/2" double-walled metal drawer with a 5/8" plywood bottom and rear panel supports
- Full extension concealed undermount drawer glides




\*Grain matching is not available.





# URBAN COLLECTION SOLIDS

- Solid 3/4" eco-friendly engineered furniture board flat panel doors and drawer fronts
- Doors feature a single-sided lacquered super-matte finish and matching edge-banding
- 6-way adjustable soft-close doors
- Full overlay frameless cabinets
- Non-toxic surface is safe, durable, and easy to clean
- Sturdy 3/4" white plywood box construction
- 3/4" plywood shelves with a 6-sided finish and metal supports
- Slim 1/2" double-walled metal drawer with a 5/8" plywood bottom and rear panel supports
- Full extension concealed undermount drawer glides







# URBAN COLLECTION HIGH GLOSS

- Solid 3/4" eco-friendly furniture board flat panel doors and drawer fronts
- Doors feature a a single-sided, distortion-free gloss finish with matching edge-banding
- 6-way adjustable soft-close doors
- Full overlay frameless cabinets
- Non-toxic surface is safe, durable, and easy to clean
- Sturdy 3/4" white plywood box construction
- 3/4" plywood shelves with a 6-sided finish and metal supports
- Slim 1/2" double-walled metal drawer with a 5/8" plywood bottom and rear panel supports
- Full extension concealed undermount drawer glides







- 30

\*Grain matching is not available.





# CLASSIC COLLECTION TREND TEXTURE

- Solid 3/4" eco-friendly furniture board flat panel doors and drawer fronts
- Doors feature a double-sided concrete surface texture and matching edge-banding
- 6-way adjustable soft-close doors
- Full overlay frameless cabinets
- Non-toxic surface is safe, durable, and easy to clean
- Sturdy 3/4" white plywood box construction
- 3/4" plywood shelves with a 6-sided finish and metal supports
- Slim 1/2" double-walled metal drawer with a 5/8" plywood bottom and rear panel supports
- Full extension concealed undermount drawer glides

### Concrete Gray









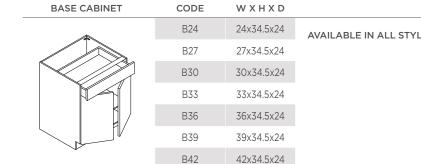
### 31 INNOVATIONCABINETRY.COM

SPECIFICATIONS GUIDE

2 DRAWER BASE CABINET*	CODE	WXHXD		DRAWER BASE CABINET	CODE	WXHXD	
	DB24-2	24x34.5x24	AVAILABLE IN		DB12-3	12x34.5x24	AVAILABLE IN ALL STYLES
	DB27-2*	27x34.5x24	IMPERIAL BLUE		DB15-3	15x34.5x24	
	DB30-2	30x34.5x24	SHAKER WHITE		DB18-3	18x34.5x24	
	DB33-2*	33x34.5x24	*Available in URBAN Color Options		DB21-3	21x34.5x24	
	DB36-2	36x34.5x24	24", 30", & 33" Dallas only.		DB24-3	24x34.5x24	
					DB27-3	27x34.5x24	
				ţ.	DB30-3	30x34.5x24	
					DB33-3	33x34.5x24	

#### BASE CABINET CODE WXHXD BASE CABINET CODE WXHXD B09 09x34.5x24 B24 24x34.5x24 AVAILABLE IN ALL STYLES AVAILABLE IN ALL STYLES B12 12x34.5x24 B27 27x34.5x24 15x34.5x24 B30 B15 30x34.5x24 B18 18x34.5x24 B33 33x34.5x24 B21 21x34.5x24 B36 36x34.5x24 B39 39x34.5x24

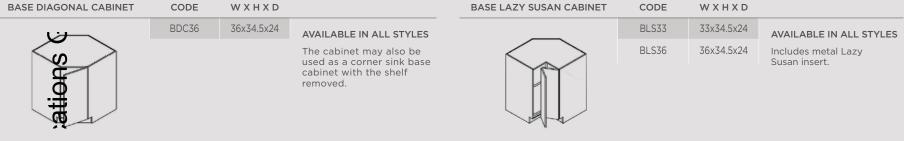




DB36-3 36x34.5x24

SINK BA





BASE BLIND CO

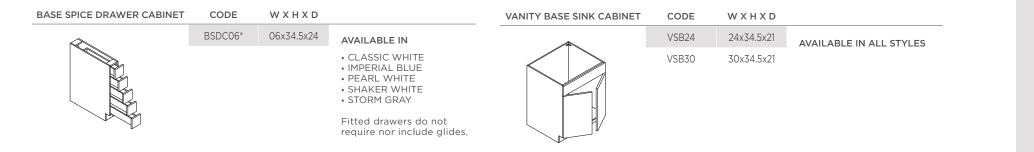




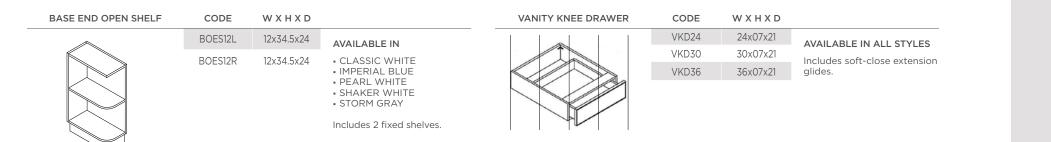
ASE CABINET	CODE	WXHXD		FARM SINK BASE	CODE	WXHXD	
*	SB24	24x34.5x24	AVAILABLE IN ALL STYLES		FSB30	30x34.5x24	AVAILABLE IN ALL STYLES
	SB27	27x34.5x24			FSB33	33x34.5x24	
	SB30	30x34.5x24			FSB36	36x34.5x24	
	SB33	33x34.5x24					
	SB36	36x34.5x24					
	SB39	39x34.5x24		V			
~	SB42	42x34.5x24					

CORNER CABINET	CODE	WXHXD		BASE SPICE RACK CABINET	CODE	WXHXD	
$\land$	BBC39	39x34.5x24	AVAILABLE IN ALL STYLES	$\wedge$	BSR09	09x34.5x24	AVAILABLE IN ALL STYLES
	BBC42	42x34.5x24	Requires return filler.				Includes 3 fixed pullout
	BBC45	45x34.5x24	<ul> <li>Includes adjustable half shelf.</li> </ul>				shelves.
				V			

### SPECIFICATIONS GUIDE BASE CABINET



BASE END ANGLE CABINET	CODE	WXHXD		VANITY BASE SINK CABINET	CODE	WXHXD	
$\wedge$	BEA12L	12x34.5x24	AVAILABLE IN	*	VDB12-3	12x34.5x21	AVAILABLE IN ALL STYLES
	BEA12R	12x34.5x24	CLASSIC WHITE		VDB15-3	15x34.5x21	*Available in URBAN
			<ul> <li>IMPERIAL BLUE</li> <li>PEARL WHITE</li> </ul>		VDB18-3	18x34.5x21	Color Options
			<ul> <li>SHAKER WHITE</li> <li>STORM GRAY</li> </ul>		VDB24-3*	18x34.5x21	2-1/4″ clearance between
					VDB24-3*	18x34.5x21	drawer and back panel.



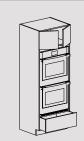
SINGLE DOOR



DOUBLE DOC



DOUBLE



**33** INNOVATIONCABINETRY.COM

# SPECIFICATIONS GUIDE TALL CABINET

R F	PAN.	TRY	CAI
1	4/		

BINET	CODE	WXHXD	
	PC1884	18x84x24	
	PC1890	18x90x24	
	PC1896	18x96x24	

AVAILABLE IN ALL STYLES 84" - 6 Shelves, 2 fixed 4 adjustable. 90" & 96"- 7 Shelves, 2 fixed 5 adjustable.

> Rollout trays available on pg. 31

OR PANTRY CABINET	CODE	WXHXD	
	PC2484	24x84x24	AVAILABLE IN
	PC2490	24x90x24	ALL STYLES
	PC2496	24x96x24	84" - 6 Shelves, 2 fixed 4 adjustable
	PC3084*	30x84x24	90" & 96" - Shelves, 2 fixed 5 adjustable.
	PC3090	30x90x24	Rollout trays
	PC3096	30x96x24	available on pg. 31

CODE

D0C3084

D0C3090

O) (E) I	0 4 D	
OVEN	CAB	INE

30x84x24	AVAILABLE
30x90x24	ALL STYLE

WXHXD

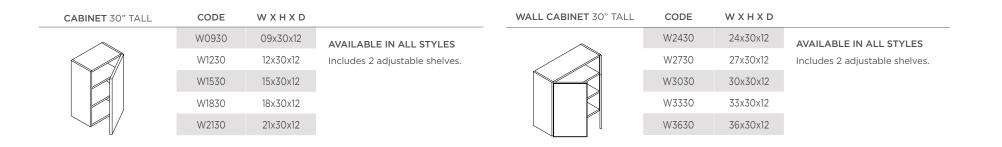
D0C3096 30x96x24

DOC can be used

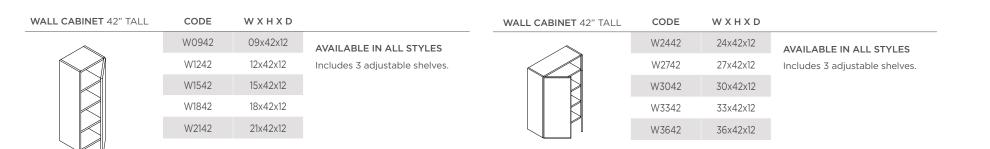
EIN

- for single oven. Ask Innovation Cabinetry for details. Trim included for 27" appliance.
- 0.0

### SPECIFICATIONS GUIDE WALL CABINET



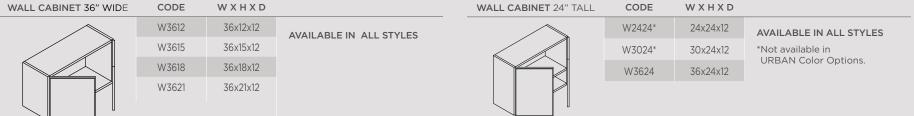
WALL CABINET 36" TALL	CODE	WXHXD		WALL CABINET 36" TALL	CODE	WXHXD	
	W0936	09x36x12	AVAILABLE IN ALL STYLES	~	W2436	24x36x12	AVAILABLE IN ALL STYLES
	W1236	12x36x12			W2736	27x36x12	Includes 2 adjustable shelves.
	W1536	15x36x12	Includes 2 adjustable shelves.		W3036	30x36x12	
	W1836	18x36x12			W3336	33x36x12	
	W2136	21x36x12			W3636	36x36x12	

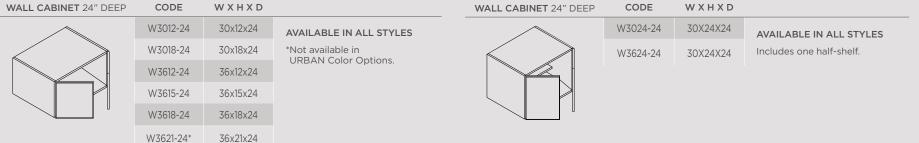




WALL CABIN





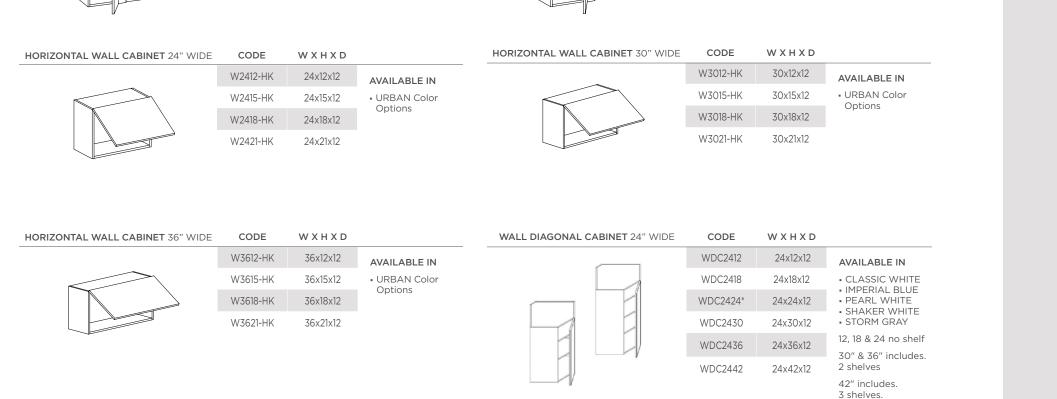


35 INNOVATIONCABINETRY.COM

# SPECIFICATIONS GUIDE WALL CABINET

INET 24" WIDE	CODE	WXHXD		WALL CABINET 30" WIDE	CODE	WXHXD	
	W2412	24x12x12	AVAILABLE IN		W3012	30x12x12	AVAILABLE IN ALL STYLES
	W2415	24x15x12	CLASSIC WHITE		W3015	30x15x12	
	W2418	24x18x12	<ul> <li>IMPERIAL BLUE</li> <li>MADURO</li> </ul>		W3018	30x18x12	
			PEARL WHITE     SHAKER WHITE		W3021	30x21x12	
			<ul> <li>STORM GRAY</li> </ul>		W3024	30x24x12	

#### **37** INNOVATIONCABINETRY.COM



WALL BLIND CABINET 30" WIDE

WXHXD

30x30x12

30x36x12

AVAILABLE IN

URBAN Color

Options

CODE

WBC3030

WBC3036

WBC3042 30x42x12

#### WALL MULLION



WALL END ANGLE C



# SPECIFICATIONS GUIDE WALL CABINET

WALL BLIND CABINET 27" WIDE

CODE

WBC2730

WBC2736

WBC2742

WXHXD

27x30x12

27x36x12

27x42x12

AVAILABLE IN

ULTRA WHITE

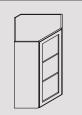
# SPECIFICATIONS GUIDE WALL CABINET

<	
W	
cī	F
1	

ABINET CODE W X H X D	
WEA1230 12x30x12 AV	VAII
	CLA MPI
WEA1242 12x42x12	PEA
	SHA STC

AVAILABLE IN	
CLASSIC WHITE     IMPERIAL BLUE     PEARL WHITE     SHAKER WHITE     STORM GRAY	

WALL DIAGONAL MULLION DOOR CODE W X H X D



1D2430	24x30x12	AVAILABLE IN
1D2436	24x36x12	CLASSIC WHITE     IMPERIAL BLUE
1D2442	24x42x12	MADURO     PEARL WHITE
		SHAKER WHITE     STORM GRAY
		30" & 36" includes 2 shelves
		42" includes 3 shelves.

All WDCMD cabinets are sold as a kit containing a standard wall cabinet and a separate door that will accommodate glass. Glass and clips, not included.

WDCM

WDCM

WDCM

ON DOOR 42" TALL	CODE	WXHXD		WALL MULLION DOOR 30" TALL	CODE	WXHXD		
~~~~~~~~~~~~~~~~~~~~~~~~~~~~~~~~~~~~~~	WMD1242	12x42x12	AVAILABLE IN		WMD1230	12x30x12	AVAILABLE IN	
WMD1542         15x42x12           WMD1842         18x42x12	CLASSIC WHITE     IMPERIAL BLUE		WMD1530	15x30x12	CLASSIC WHITE			
	WMD1842	18x42x12	MADURO     PEARL WHITE		WMD1830	18x30x12	<ul><li>IMPERIAL BLUE</li><li>MADURO</li></ul>	
		SHAKER WHITE     STORM GRAY				• PEARL WHITE • SHAKER WHITE • STORM GRAY		

All WMD cabinets are sold as a kit containing a standard wall cabinet and a separate door that will accommodate glass. Glass and clips, not included.

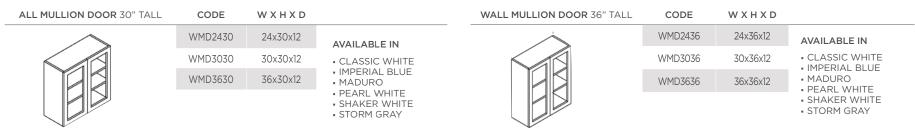
All WMD cabinets are sold as a kit containing a standard wall cabinet and a separate door that will accommodate glass. Glass and clips, not included.

WALL MULLION DOOR 42" TALL	CODE	WXHXD		WALL MULLION DOOR 36" TALL	CODE	WXHXD	
	WMD2442	24x42x12	AVAILABLE IN • CLASSIC WHITE • IMPERIAL BLUE • MADURO • PEARL WHITE		WMD1236	12x36x12	AVAILABLE IN
	WMD3042	30x42x12			WMD1536	15x36x12	CLASSIC WHITE     IMPERIAL BLUE
	WMD3642	36x42x12			WMD1836	18x36x12	MADURO     PEARL WHITE
			• SHAKER WHITE • STORM GRAY				SHAKER WHITE     STORM GRAY

All WMD cabinets are sold as a kit containing a standard wall cabinet and a separate door that will accommodate glass. Glass and clips, not included.

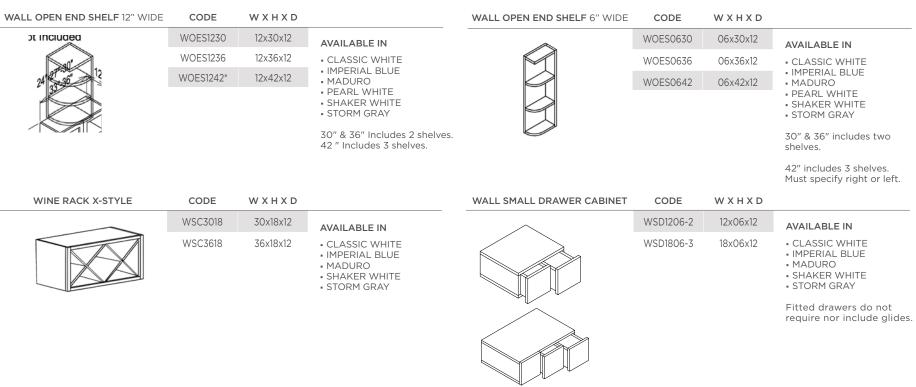
All WMD cabinets are sold as a kit containing a standard wall cabinet and a separate door that will accommodate glass. Glass and clips, not included.

### SPECIFICATIONS GUIDE WALL CABINET



All WMD cabinets are sold as a kit containing a standard wall cabinet and a separate door that will accommodate glass. Glass and clips, not included.

All WMD cabinets are sold as a kit containing a standard wall cabinet and a separate door that will accommodate glass. Glass and clips, not included.





### SPECIFICATIONS GUIDE ACCESSORY & MOLDING

CODE

VKD24

VKD30

VKD36

WXHXD

24x07x21

30x07x21

36x07x21

AVAILABLE IN ALL STYLES

Includes soft-close extension glides.

VANITY KNEE DRAWER



CORBEL -



FILL



CABINET DOOR PANEL

CODE

D1230

D1236

D1242

D1530

D1536

D1542

D2430

WXHXD

12x30x.75

12x36x.75

12x42x.75

15x30x.75

15x36x.75

15x42x.75

24x30x.75

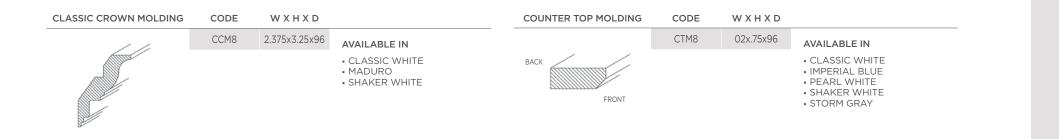
AVAILABLE IN ALL STYLES

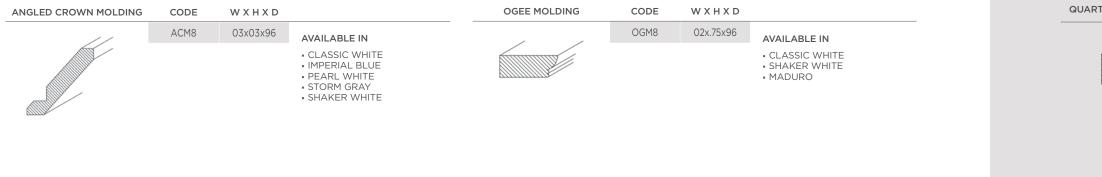
#### 41 INNOVATIONCABINETRY.COM

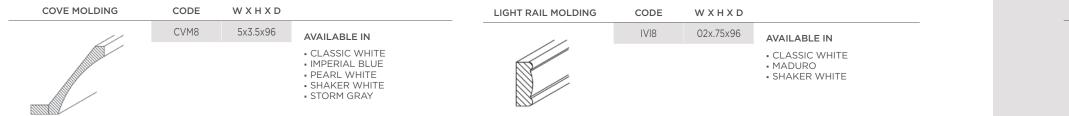
# SPECIFICATIONS GUIDE ACCESSORY & MOLDING

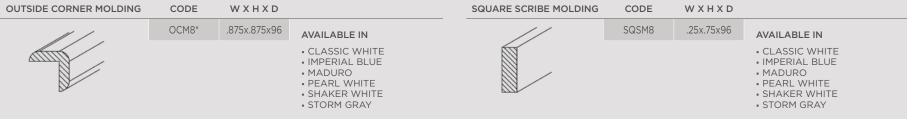
- SQUARE	CODE	WXHXD		SQUARE SPOOL	CODE	WXHXD	
	SQCOR3	4x12x4	AVAILABLE IN		SQSPL3	3.5x34.5x3.5	AVAILABLE IN
			<ul> <li>CLASSIC WHITE</li> <li>IMPERIAL BLUE</li> <li>MADURO</li> <li>PEARL WHITE</li> <li>SHAKER WHITE</li> <li>STORM GRAY</li> </ul>				CLASSIC WHITE     IMPERIAL BLUE     MADURO     PEARL WHITE     SHAKER WHITE     STORM GRAY
LLER	CODE	WXHXD		FLUTED FILLER	CODE	WXHXD	
$\sim$	WF196*	01x96 x.75	AVAILABLE IN ALL STYLES		RWFC330	03x30x.75	AVAILABLE IN
	WF296*	02x96x.75	*Ultra White only.		RWFC336	03x36x.75	CLASSIC WHITE     IMPERIAL BLUE
	WF330	03x30x.75	Edge-banded on all sides.		RWFC342	03x42x.75	IMPERIAL BLUE     MADURO     PEARL WHITE
	WF336	03x36x.75			RWFC396	03x96x.75	SHAKER WHITE     STORM GRAY
	WF342	03x42x.75					Fluted filler includes
	WF396	03x96x.75					2 Plinth Blocks.
	WF630 WF636	06x30x.75 06x36x.75					Fluted Filler sold separately, add an N to the item code-RWFC396N
	WF642	06x42x.75		PLINTH BLOCK APPLIQUE	CODE	WXHXD	
	WF696	06x96x.75			PBAFFB	03x04x.375	AVAILABLE IN
	WI 050	50,30,73					CLASSIC WHITE     IMPERIAL BLUE     MADURO     SHAKER WHITE     STORM GRAY  Applique has (3) raised ribs on back, intended to be used with RWFC Fluted Filler.

### SPECIFICATIONS GUIDE ACCESSORY & MOLDING









QUARTER R



SCRIBE



# SPECIFICATIONS GUIDE ACCESSORY & MOLDING

ROUND MOLDING	CODE	WXHXD		INSIDE CORNER TRIM	CODE	WXHXD	
/	QR8*	.75x.75x96	AVAILABLE IN		ICT8*	.75x.75x96	AVAILABLE IN
			CLASSIC WHITE     IMPERIAL BLUE     MADURO     PEARL WHITE     SHAKER WHITE     STORM GRAY				CLASSIC WHITE     IMPERIAL BLUE     PEARL WHITE     SHAKER WHITE     STORM GRAY

E MOLDING	CODE	WXHXD		TOE KICK MOLDING	CODE	WXHXD	
//,	SM8*	.75x.25x96	AVAILABLE IN • CLASSIC WHITE		TK8	.50x4.5x96	AVAILABLE IN ALL STYLES  Made of .5" plywood.
5			<ul> <li>IMPERIAL BLUE</li> <li>MADURO</li> <li>PEARL WHITE</li> <li>SHAKER WHITE</li> <li>STORM GRAY</li> </ul>				<ul> <li>Sides are edge-banned.</li> </ul>



# INFORMATION

#### DISCLAIMER FOR PAINTED WOOD CABINETRY

Please be aware that wood expands and contracts. When this natural process occurs on painted cabinetry, it will create an open joint in the painted finish. An open joint line is not a defect, and it is known and accepted in the cabinet industry. The finish will still protect the surface, and the joint's structural integrity will not be affected. Every manufacturer of painted all-wood cabinets shares these issues. They are not unique to Innovation Cabinetry. Wood may expand and contract differently from cabinet to cabinet. Even joints within the same cabinet may behave differently. Some joined wood may not show any joint lines, others may be slightly visible, and others may display visible joint lines on day one of installation.

Joint lines also may occur due to the repeated impacts from regular, everyday use. To avoid damage to an exposed open wood joint due to water or heavy moisture exposure, remove any excess moisture from cabinet surfaces as soon as possible. Discolorations: All paints, especially lighter colors, are susceptible to discoloration due to airborne particles from cooking, grilling, tobacco smoke, fireplaces, or candles. Prolonged exposure to natural or artificial light may also alter the finish color.

#### DISCLAIMER FOR STAINED WOOD CABINETRY

All wood is a product of nature. While each wood type grows best in specific conditions, nature provides differences critical to the growth. As a result, soil and weather conditions will affect grain patterns and colors. The beauty of real wood is created by the infinite variation of grain, texture, and color.

This is especially true of hardwood and hardwood veneers. It is the nature of hardwoods to have mineral streaks and significant variation in graining. Colors range from light brown, dark brown and even black areas in the wood. Since the number of mineral lines varies from board to board, you may notice the difference between cabinets, doors, drawers, or even on the same panel. Mineral streaks or unusual graining are considered natural wood characteristics and will not be considered a defect or reason for replacement.

No particular emphasis is made to select materials to match each color. All color characteristics of the wood will change as it ages. This aging process will gradually change the color of the wood and the stain. The amount and rate of change will depend on many factors, including wood-type, stain color, and direct sunlight. Also, exposure to smoke, chemicals, and indoor lighting may cause some materials to vary from their original color over time. The softening color change is why cabinets or accessories added later may not match precisely to the previously installed cabinetry.

For this reason, door samples and displays may not be the same color as the cabinets you receive. Innovation Cabinetry cannot be responsible for the naturally occurring changes in your wood cabinets.

#### GENERAL CARE

A soft cotton cloth dampened with warm water is usually sufficient to clean your cabinets. If more thorough cleaning is required, use one of the following cleaning solutions:

- A fresh solution of mild dish washing liquid mixed with warm water.
- A mild all-purpose cleaner that does not contain ammonia or silicone.

Use the mildest cleaning solution available to clean your cabinets successfully. Stronger products may damage or discolor your cabinet finish and void your warranty. After cleaning, dry immediately using a clean/ dry cotton cloth.

**CLEANING PRODUCTS TO AVOID** - Avoid using the following cleaning products on your cabinets:

- Harsh chemicals
- Abrasive cleaning products include tub/ sink cleansers, scouring powder, scouring pads, or steel wool.
- Sponges or dish cloths. (They may contain particles that could scratch your cabinets or stain food or oil residue)
- Ammonia or ammonia-based cleaning products.
- Bleach or bleach-based cleaning products.
- Silicone-based cleaning, waxing, or polishing products.

**SPLATTERS AND SPILLS** - Clean spills and splatters immediately. Prolonged exposure to spills, including food, water, or other liquids, or to oil and grease splatters can cause permanent discoloration or damage to your cabinet's finish.

**REGULAR DUSTING** - Use a clean/ dry soft cotton cloth for regular dusting. Do not use pre-moistened dusting sheets or aerosol products made for dusting.

**CLEANING GLASS DOORS** - Extra care is required when cleaning glass doors. Spray an ammonia-free glass cleaner on a clean cotton cloth or paper towel. Do not spray cleaner directly on the glass. The spray could run or seep behind the frame or mullions and cause damage.

**WAXING & POLISHING** - Waxing is not recommended. Over time, waxing and polishing compounds may build up on the surface of your cabinet, causing a hazy, streaky, or yellowed appearance to your cabinet's finish.

**SCRATCHES, GOUGES & NICKS** - Touch-Up Kits are available to hide surface damage. Contact Innovation Cabinetry to purchase the color-matched touch-up kit for your cabinets. Use the kit's touch-up pen to hide minor blemishes. Use the kit's tinted putty to fill deeper scratches, gouges, or nicks.

**AVOID MOISTURE DAMAGE** - Avoid draping damp clothes or dish clothes over cabinet doors. This moisture can cause permanent damage, including but not limited to peeling and discoloration of the cabinet's finish.

**AVOID LIGHT DAMAGE** - Exposure to direct sunlight tends to darken the color of natural wood products. Sunlight can also fade painted wood surfaces. Consider using draperies or blinds to protect your cabinets from direct sunlight.

AVOID HEAT DAMAGE - The heat generated when using an oven's self-cleaning feature is much greater than the heat of regular cooking. If this heat escapes from the oven, it can damage your cabinets. While this is a rare circumstance, you can minimize the risk of cabinet damage by removing cabinet doors and drawers nearest the oven before using its self-cleaning feature.

For additional care and cleaning information visit www.innovationcabinetry.com



# WARRANTY & RETURNS

#### TEN-YEAR LIMITED

Innovation Cabinetry, LLC warrants to the original residential end-user that cabinetry and all hardware products shall be free from defects in material and workmanship under everyday use for ten (10) years from the date of shipment. This Warranty is only applicable to products used in residential applications within the United States and is nontransferable to subsequent end-users or owners. Should defects in material exist or occur during the warranty period, Innovation Cabinetry, LLC, at its sole discretion, will either (1) repair or replace the defective component free of charge or (2) refund the purchase price of the defective component. This Warranty covers only materials and components of products supplied by Innovation Cabinetry, LLC. This Warranty does not cover costs or labor to remove and reinstall countertops, appliances, plumbing fixtures, electrical outlets, etc. This Warranty shall become void if the cabinets are in any way modified, improperly installed, or damaged before or during the installation process. This Warranty shall become void if products utilized in any application other than the common uses for residential cabinetry. Furthermore, this Warranty will not apply to cabinets damaged by misuse. neglect, abuse, acts of God, exposure to moisture, exposure to extreme temperatures, or the effects of normal wear and tear. Natural woods vary in color and characteristics and will exhibit subtle changes as they age. Sunlight, smoke, household cleaners, and other environmental conditions may also affect the color over time. Color and wood characteristics are considered the nature of the material related to their environment and exposures and not covered under this Warranty. Innovation Cabinetry, LLC reserves the right to alter design, specifications, and material without obligation to make similar changes to products previously manufactured. The repair(s) or replacement(s) is contingent upon the current product offering of style and construction within the Innovation Cabinetry, LLC product line at the time of the Warranty claim. If a warranty claim is filed after a product becomes obsolete, Innovation Cabinetry, LLC reserves the right to honor the Warranty in one of the following fashions:

- To replace the affected component with a new component of the same style.
- To replace the affected component and any other component(s) in the residential application to achieve a reasonably uniform appearance with a similar and comparable product style of the originally purchased style.
- Refund the purchase price of the defective component. Innovation Cabinetry, LLC cannot guarantee that these replacements will match the original components' finish and appearance in the residential application. This is due to natural variations and the changes that occur during the woods' natural aging process, affecting its color and grain.

THE LIMITED WARRANTY IS THE EXCLUSIVE WARRANTY OF INNOVATION CABINETRY, LLC. THIS LIMITED WARRANTY IS EXTENDED IN LIEU OF AND

TO THE EXCLUSION OF ALL OTHER WARRANTIES, EXPRESS, IMPLIED, OR STATUTORY, INCLUDING ANY IMPLIED WARRANTY OF MERCHANTABILITY OR FITNESS FOR A PARTICULAR PURPOSE. IN NO EVENT SHALL INNOVATION CABINETRY, LLC'S LIABILITY EXCEED THE BUYER'S PURCHASE PRICE. THE LIMITED WARRANTY RUNS ONLY TO THE ORIGINAL END-USER OF THE PRODUCTS. THE LIMITED WARRANTY IS NOT INTENDED TO, AND DOES NOT, RUN TO ANY SUBSEQUENT BUYER OR END-USER, NOR TRANSFERRED TO ANY OTHER PERSON, UNLESS OTHERWISE SPECIFICALLY STATED IN WRITING BY AN OFFICER OF INNOVATION CABINETRY, LLC. IN NO EVENT SHALL INNOVATION CABINETRY, LLC BE LIABLE TO THE END-USER OR ANY THIRD PARTY FOR SPECIAL, COLLATERAL, INCIDENTAL, CONSEQUENTIAL, OR PUNITIVE DAMAGES.

This Warranty gives you specific legal rights, and you may have other rights, which vary from state to state. Some states do not exclude or limit incidental or consequential damages, so the above limitations or exclusions may not apply. To make a warranty claim, you must first contact your authorized Innovation Cabinetry, LLC dealer, contractor, or distributor, who will arrange for an inspection of the cabinetry products. Innovation Cabinetry, LLC must verify the date of purchase and products purchased to extend the Warranty's benefits. It is highly recommended you retain receipts for product purchases. Thank you for your purchase of Innovation Cabinetry, LLC's high-quality cabinetry products! We trust that our products will bring you many years of outstanding service and appearance.

#### **RETURN POLICY**

Returns or exchanges must be made within 30 days from the sales order/ invoice date, accompanied by a valid Innovation Cabinetry sales order/ invoice. Innovation Cabinetry must inspect returns or exchanges before its acceptance for return.

Cabinets must be returned in their unopened, original boxes. Boxes cannot be wet or damaged and must be free of dirt, paint, markers, etc. All hardware must be in its original packing.

Hardware must be free from scratches, dirt, paint, markers, etc. Customized or assembled cabinets cannot be returned under any circumstance. Products damaged in transit shipped by F.O.B. Innovation's warehouse through a freight company cannot be returned to Innovation.\* Innovation Cabinetry reserves all rights to refuse to accept any item for return or refund.

\* Note: To claim loss and damage in transit of products shipped by F.O.B. please refer to Innovation's Transportation Policy and the freight company's claim procedures.



# CUSTOMER CARE

#### FOR THE HOMEOWNER

InnovationCabinetry.com

Our website offers many ways to inspire organizational solutions in beautiful cabinetry. Highlights include:

- View inspirational designs and photos
- Visual details of door by style
- Consumer education about wood characteristics, installation, the Diamond Difference, and do's and don'ts of cabinetry care

#### FOR DESIGNERS AND DEALERS

#### InnovationCabinetry.com

If you're not currently registered for InnovationCabinetry.com, you could be missing important product and brand information. It's quick and easy, so visit the site and register today. It will enable you to:

- Place an order
- Download or order product literature, like the product brochure, specification, and price books, ProKitchen and 2020 Design updates
- Order color swatches and door samples, and more from the shopping cart

#### INNOVATION CABINETRY CUSTOMER CARE RESOURCES

Electronic means are convenient, but sometimes you just need to talk to a person. At Innovation Cabinetry every account may be assigned a Sales Account Manager who are there to help. Your Sales Account Manager can:

- Place an order
- Follow up on orders or track delivery progress
- Discuss product situations or address invoice questions

Additional assistance is available through Customer Service: Tampa: 888.206.1088; Dallas: 888.290.9770 or customerservice@innovationcabinetry.com

Your Innovation Cabinetry Sales Account Manager is there to help you every step of the way. Make sure to contact them whenever you have questions, concerns, or need information.



Formaldehyde emissions comply with requirements of 24 CFR, Part 3280 (August 9, 1984), the HUD rule on Manufactured Home Construction and Safety Standards and 29 CFR Part 1910 (May 27, 1992), the OSHA rule on Occupational Exposure to Formaldehyde. Formaldehyde emissions for raw engineered wood is restricted to 0.3 parts per million. In keeping with our policy of continuous refinement, Innovation Cabinetry, LLC reserves the right to alter specifications and styles without general notice or obligation to make similar changes in products previously manufactured.



Innovation Cabinetry carries the seal of the Kitchen Cabinet Manufacturers Association (KCMA) Certification Program, which assures that our cabinets meet or exceed the rigorous standards set by the American National Standards Institute (ANSI).



We are a proud member of the National Kitchen & Bath Association (NKBA) a non-profit trade group that promotes professionalism in the kitchen and bath industry.



- Page 11 Installation Image by McJunkin Signature Homes LLC
- Page 5 Installation Image by Jacob Morgan Construction
- Page 15 Installation Image by Accu Building

# INTRODUCING THE NEXT GENERATION OF OUTDOOR \ INDOOR CABINETRY

Innovation Cabinetry is re-imagining and re-defining outdoor living with Endura Outdoor Cabinetry. This durable all-weather cabinetry pairs U.S.A. craftsmanship with cutting-edge innovation for an unparalleled outdoor collection.









### INNOVATION CABINETRY 7030 Anderson Road | Tampa, Florida 33634 727-535-7667 | 888-206-1088 | fax 813-884-0007 | info@innovationcabinetry.com

GET SOCIAL WITH US:



